

MODULAR 3-WAY COMBINATION VALVES

R-323

3-Way Combination Valve

Features:

- Indicator shows valve in shaded
- Multiple valves save space
- Micro gap construction snap action and no blow by
- Balanced design allows speed control at exhausts

Performance:

Flow: 9 scfm @ 100 psig; 255 l/min @

Pilot Pressure Minimum: 40 psig; 2.8 bars

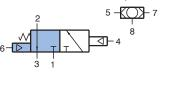
Temperature: 32 to 180°F

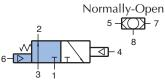
Working Pressure: 0 to 150 psig; 0 to

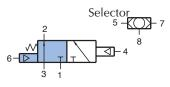
10.3 bars

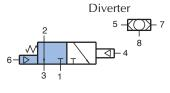
Description:

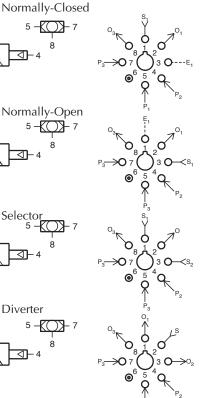
R-323 is a 3-way, spring return, fully ported valve with an independent shuttle valve in the same body. Both valves may be used independently in a circuit. The 3-way can be used Normally-Open, Normally-Closed; as a diverter, or as a selector. The R-323 also features an auxiliary pilot on the spring side of the valve.











R-324

Minimatic

3-Way Combination Valve

Features:

- · Indicator shows valve in shaded position
- Multiple valves save space
- Micro gap construction snap action and no blow by
- Balanced design allows speed control at exhausts

Performance:

Flow: 9 scfm @ 100 psig; 255 l/min @

6.9 bars

Pilot Pressure Minimum: 20 psig; 1.4 bars

Temperature: 32 to 180°F

Working Pressure: 0 to 150 psig; 0 to

10.3 bars

Description:

R-324 is a 3-way, two position, fully ported valve with an independent shuttle valve in the same body. Both valves may be used independently in a circuit. The 3-way can be used Normally-Open, Normally-Closed; as a diverter, or as a selector.

